

QUICK START GUIDE



**USER MANUAL** 



#### Disclaime

- 1. Please read this manual carefully before using this product and operate strictly in accordance with the manual.
- 2. By using this product, you indicate your agreement with this disclaimer and confirm that you have read this manual carefully.
- 3. AMSL Aero Pty Ltd bears no responsibility for any damage or harm, whether direct or indirect, caused by using this product.
- 4. This product is a UAV, not a toy and is not suitable for anyone under 18 years old. It is strongly advised that anyone under 18 years old only to use this product under adult supervision.

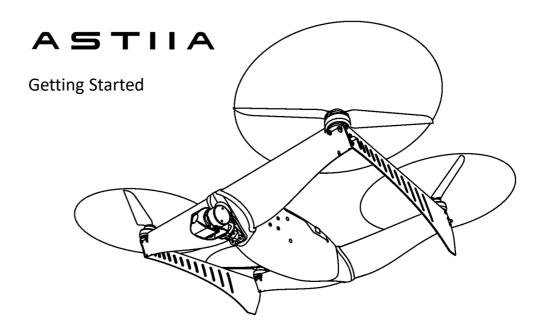
#### Important Notes

- 1. Please assemble and operate this product correctly according to the instructions in this manual.
- 2. DO NOT modify or repair this product by yourself or use unauthorised parts and accessories, please contact AMSL Aero Pty Ltd for any technical support.
- 3. Failure to operate the Astiia responsibly or without proper oversight may result in injury or damage.
- 4. Always follow safety guidelines in this manual and local regulations when using this product.
- 5. DO NOT use this product if you have physical or mental illnesses, dizziness, fatigue, or are under the influence of alcohol or drugs.
- 6. For the latest updates or technical support, please visit the website www.amslaero.com.

#### Warning On Invasion of Privacy

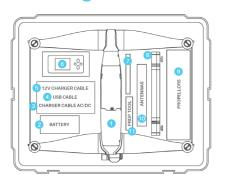
Recording and circulating an image or the voice of a person without their consent could constitute an infringement of their image and privacy rights and incur your liability. Ask for consent before filming people and recording their voices, particularly if you want to keep your recordings and/or share them on the Internet. Do not share any degrading images or sounds which could undermine the reputation or dignity of an individual.

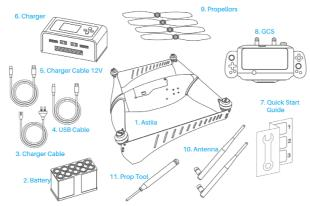




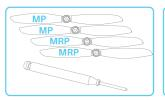


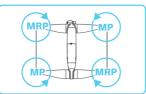
# **Packing List**

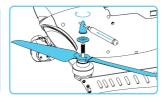




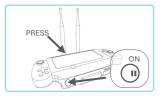
# **Propellor Installation**

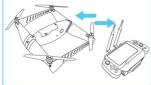






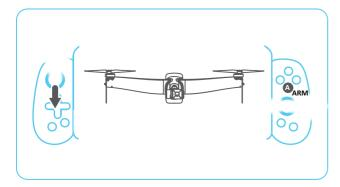
# **GCS Setup**



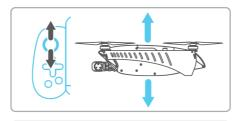


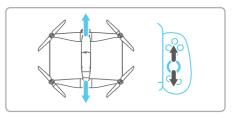


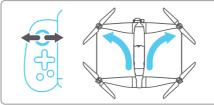
## **Arming**

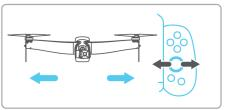


#### **Controls**

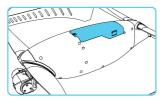




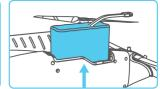




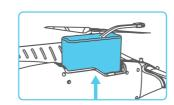
## **Battery Install**







## **Battery Charging**





Dens CICC	Α.	Dens CICC	-
<b>10 8.5</b> √		<b>4.1</b> <sub>√</sub>	
⇔ AC26.8v		≃ AC26.8v	

### **Charging Setup**



CHA Task Settings	Gens ace
≗⊟ Select Task	Charge
Battery Type	Discharge
🗓 TargetVoltage	Storage
Cell Count	Balance
TargetCurrent	ExtDischarge

